
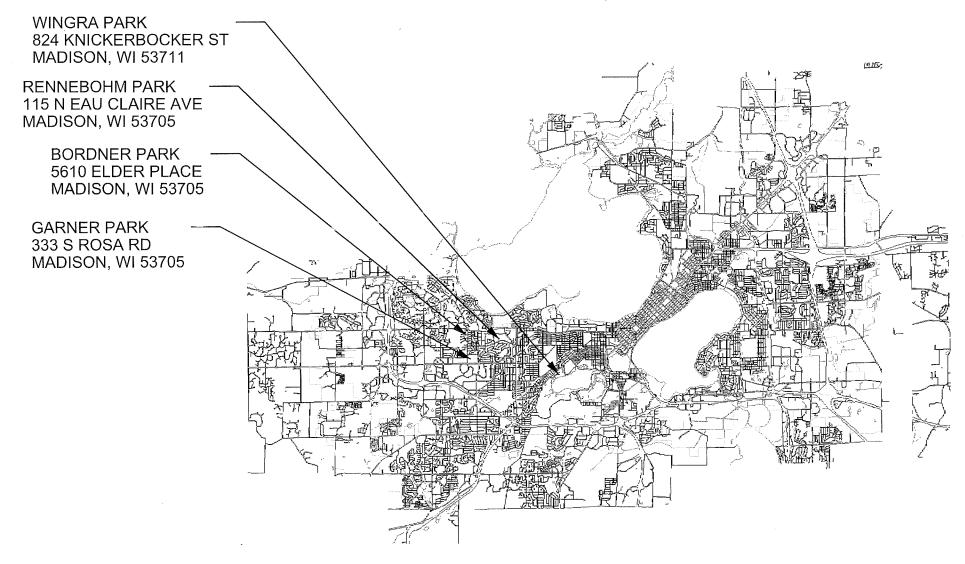
SHEET SCHEDULE

- 1.1 BORDNER PARK BACKSTOP
- BORDNER PARK TENNIS FENCE
- GARNER PARK PICKLEBALL FENCE
- RENNEBOHM PARK BACKSTOP
- WINGRA PARK BACKSTOP BACKSTOP DETAILS
- FENCING DETAILS



2018 WEST PARKS DIVISION FENCING AND BACKSTOPS **CONTRACT 8174**

MUNIS NOS. 17304-51-200, 17309-51-200, 17310-51-200



City of Madison Department of Public Works PARKS DIVISION

City-County Building, Suite 104 210 Martin Luther King, Jr. Blvd. Madison, WI 53703

play MADISON PARKS



2018 WEST PARKS DIVISION FENCING AND BACKSTOPS

Although every effort has been made in preparing these plans and checking them for accuracy, the contractor and subcontractors must check all details and dimensions of their trade and be responsible for the same.

DATE
03-21-2018

PUBLIC WORKS PROJECT #:

8174

SHEET TITLE:

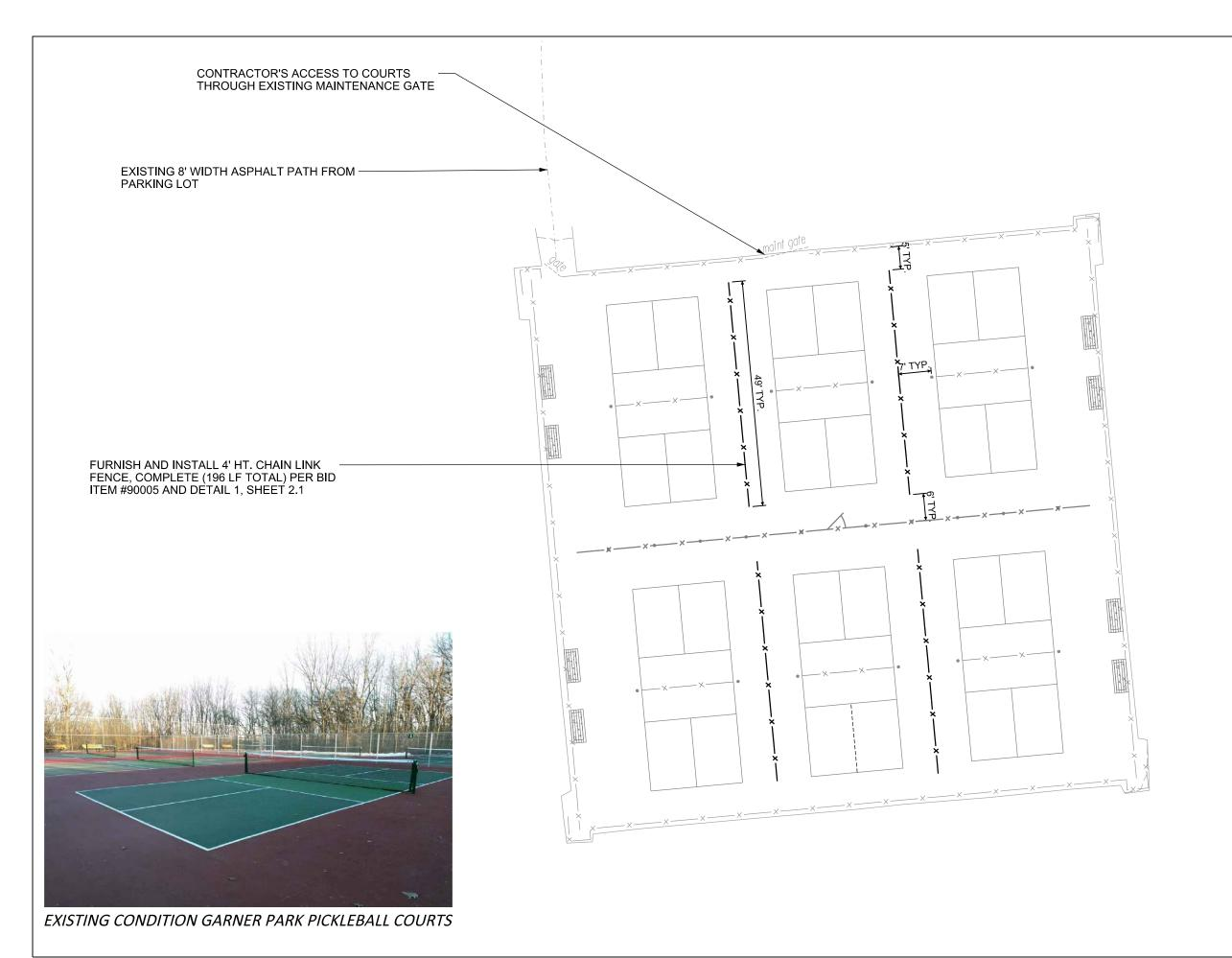
Cover Sheet



M:|Maps|parks|Bordner|2018 Backstop_Tennis Fence|Bordner_backstop.dgn



M:|Maps|parks|Bordner|2018 Backstop_Tennis Fence|Bordner_tennis fence.dgn



City of Madison
Department of Public Works PARKS DIVISION

City-County Building, Suite 104 210 Martin Luther King, Jr. Blvd. Madison, WI 53703

play MADISON PARKS

Graphical Scale

20 ft

2018 WEST PARKS DIVISION FENCING AND BACKSTOPS

GARNER PARK 333 S ROSA ROAD MADISON, WI 53705

Although every effort has been made in preparing these plans and checking them for accuracy, the contractor and subcontractors must check all details and dimensions of their trade and be responsible for the same.

ITEM	DATE
Drawn by: KK	03-19-2018
-	

PUBLIC WORKS PROJECT #:

8174

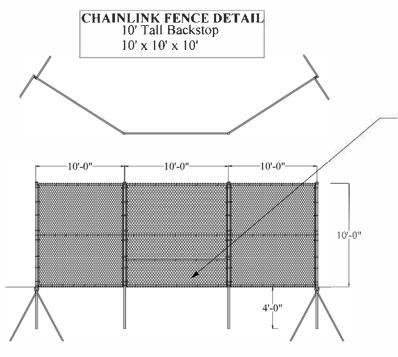
SHEET TITLE:

GARNER PARK PICKLEBALL FENCE



M:|Maps|parks|Rennebohm|2018 Backstop_Rennebohm.dgn

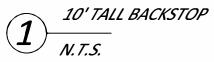


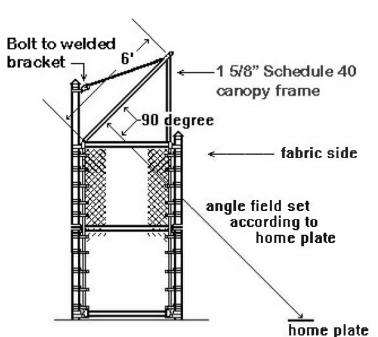


BID ITEMS 90002 & 90004 INCLUDE ADDITION OF WOOD BASE ON LOWER CENTER PANEL TO BE CONSTRUCTED OF 2X10 PRESSURE TREATED LUMBER BOLTED TO EXISTING WELDED BRACKET (BY OTHERS); ALL OTHER DETAILS AS SHOWN

F . 1	Heigh.	F-Sesh	Gage	Selvage	Fresh
Fabric	10'	2"	9	KK	Aluminized
Framewor	k	o.d.	wail	Wil. per ft.	Length
Comer/En	d Pipe	2 1/2*	.33(3,65	14"
Framewor	k	1.5/6"	140	2.27	
Drive And	thors	25	145	2.72	- 27

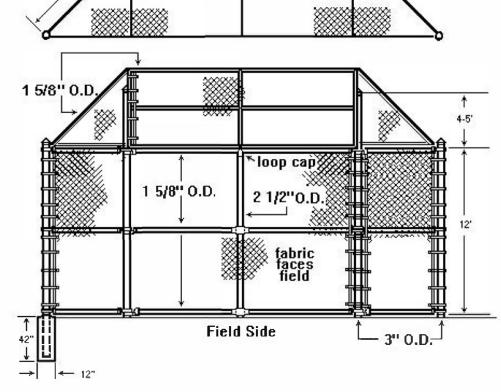
2018 Parks Division Fencing and Backstops				
ions: ortrtebohm, Wingra Parks	Oli Paci, 8174			
	Praveng #			
	ons:			





CANOPY BACKSTOP - SECTION

N.T.S.



3 CANOPY BACKSTOP - PROFILE

N.T.S.

City of Madison Department of Public Works PARKS DIVISION

City-County Building, Suite 104 210 Martin Luther King, Jr. Blvd. Madison, WI 53703

> play MADISON PARKS

DPO TEC

2018 WEST PARKS DIVISION FENCING AND BACKSTOPS

Although every effort has been made in preparing these plans and checking them for accuracy, the contractor and subcontractors must check all details and dimensions of their trade and be responsible for the same.

DATE
03-19-2018
1-16-2018

PUBLIC WORKS PROJECT #:

8174

SHEET TITLE:

BACKSTOP

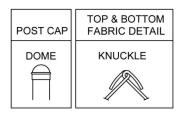
DETAILS

SHEET NUMBER

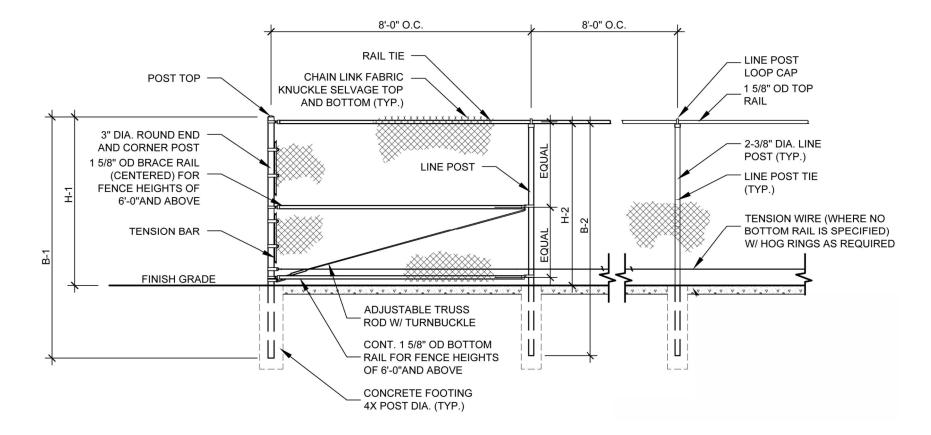
2.0

NOTES

- 1.) FABRIC, FRAME WORK AND FITTINGS FOR CHAIN LINK FENCE PER DETAILS SHOWN ON THIS SHEET AND IN SPECIFICATION SECTIONS 90002-90007.
- 2.) CORNER POSTS FOR ALL BACKSTOPS SHALL BE 2 1/2" O.D. SCHEDULE 40 WATER PIPE, GALVANIZED; FRAME WORK SHALL BE 1 5/8" O.D. SCHEDULE 40 WATER PIPE, GALVANIZED; DRIVE ANCHORS SHALL BE 2" GALVANIZED SCHEDULE 40 PIPE; FABRIC SHALL BE 2", 9-GAUGE MESH



FENCE HEIGHT	END & CORNER POSTS		LINE	POSTS
NOMINAL HEIGHT	B-1 BAR LENGTH	H-1 HEIGHT ABOVE GRADE	B-2 BAR LENGTH	H-2 HEIGHT ABOVE GRADE
4'-0"	7'-0"	4'-0 5/8"	6'-8"	3'-8 7/8"
6'-0"	9'-0"	6'-0 5/8"	8'-8"	5'-8 7/8"
8'-0"	11'-0"	8'-0 5/8"	10'-8"	7'-8 7/8"
10'-0"	13'-0"	10'-0 5/8"	12'-8"	9'-8 7/8"
12'-0"	15'-0"	12'-0 5/8"	14'-8"	11'-8 7/8"



1 CHAIN LINK FENCE DETAIL - VARIOUS HEIGHTS
N.T.S.

City of Madison
Department of Public Works
PARKS DIVISION

City-County Building, Suite 104 210 Martin Luther King, Jr. Blvd. Madison, WI 53703

play
MADISON
PARKS

PROJECT:

2018 WEST PARKS DIVISION FENCING AND BACKSTOPS

Although every effort has been made in preparing these plans and checking them for accuracy, the contractor and subcontractors must check all details and dimensions of their trade and be responsible for the same.

PUBLIC WORKS PROJECT #:

8174

SHEET TITLE:

FENCING DETAILS

SHEET NUMBI

2.1